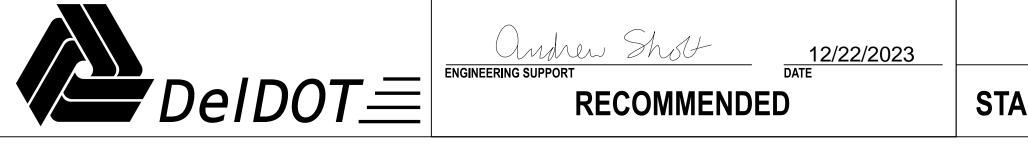
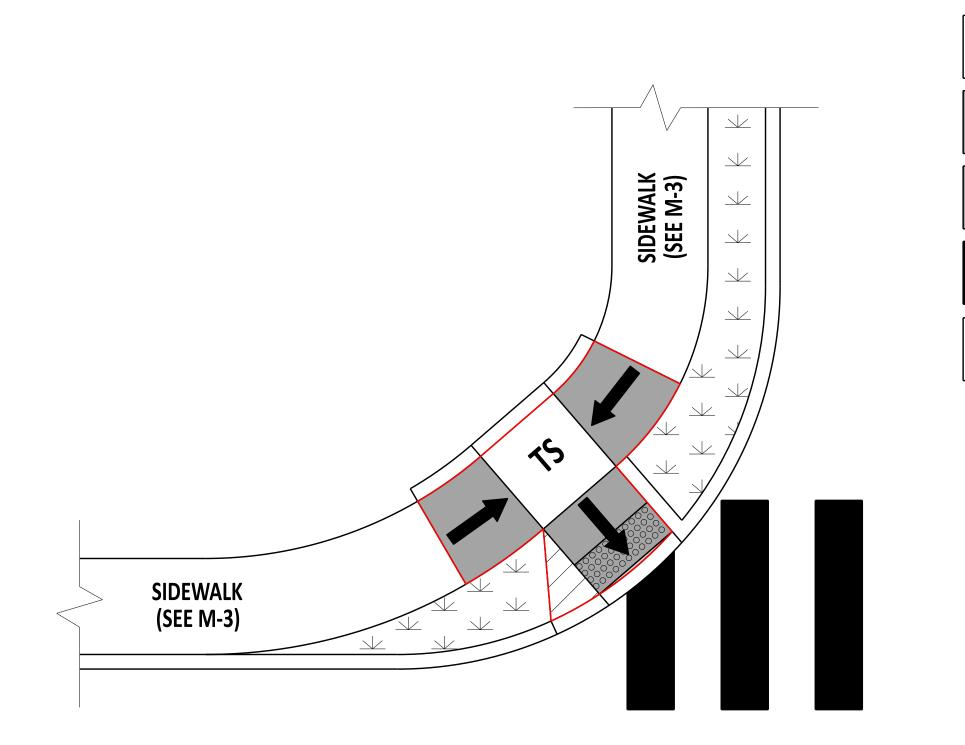


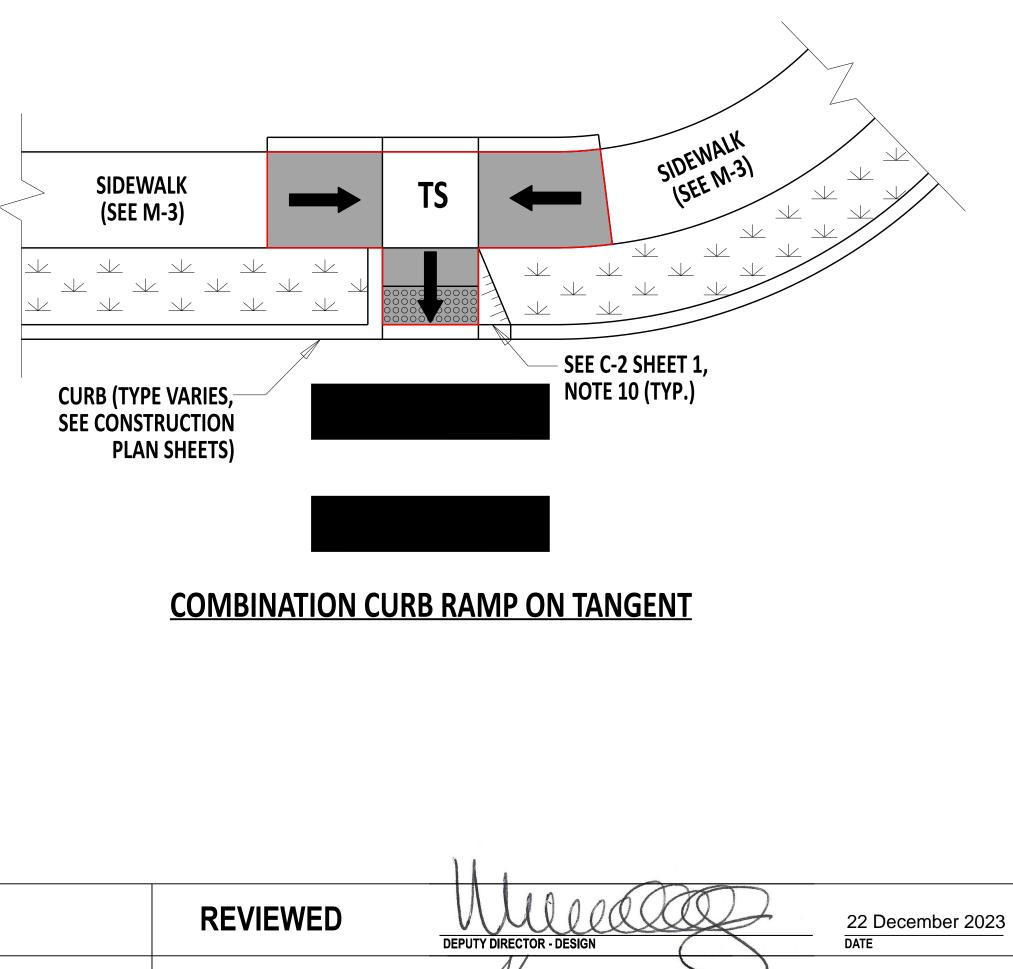
NOTES:

- SEE DETAIL C-2, SHEET 1 FOR GENERAL PEDESTRIAN CONNECTION NOTES AND ELEMENT 1). **REQUIREMENTS.**
- APPLICATIONS SHOWN AS DUAL APPROACHES CAN ALSO SUPPORT A SINGLE PEDESTRIAN 2). PATH APPROACH AS WELL.
- SEE DETAIL C-2, SHEETS 3 AND 4 FOR DWS PLACEMENT. 3).





COMBINATION CURB RAMP ON CURVE



 \wedge

/J/C CHIEF ENGINEER

PEDESTRIAN CONNECTION, TYPE 3: COMBINATION CURB RAMPS SINGLE AND DUAL APPROACH LAYOUT ALTERNATIVES

PEDESTRIAN CONNECTION, TYPE 3						REVIEWED
ANDARD NO.	C-2 (2024)	SHT.	5	OF	8	APPROVED

SCALE : NTS

<u>LEGEND</u>

TURNING SPACE

RAMP

TS

 \checkmark

 \searrow

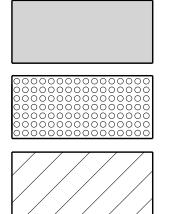
 \checkmark

 \searrow

BLENDED TRANSITION

CROSSWALK STRIPING

BUFFER OR OTHER NON-WALKABLE SURFACE



TRIANGULAR AREA

DETECTABLE WARNING SURFACE

FLARED SIDE

LIMIT OF 6" MIN. SIDEWALK OVER 6" GABC

22-DEC-2023

01/11/2024

DATE